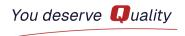
# **Storm Grey Sandstone Block**





1600mm: 57kg | 2000mm: 72kg | 2400mm: 83kg



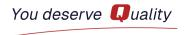


### **Storm Grey Sandstone Block**



1600mm: 57kg | 2000mm: 72kg | 2400mm: 83kg





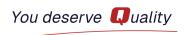
### **Mocha Timber Look**






1600mm: 57kg | 2000mm: 72kg | 2400mm: 83kg






### **Mocha Timber Look**



1600mm: 57kg | 2000mm: 72kg | 2400mm: 83kg





### **Smokey Timber Look**





1600mm: 57kg | 2000mm: 72kg | 2400mm: 83kg






# **Smokey Timber Look**



1600mm: 57kg | 2000mm: 72kg | 2400mm: 83kg





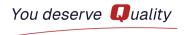
### **Country Timber Look**





1600mm: 57kg | 2000mm: 72kg | 2400mm: 83kg



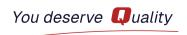


# **Country Timber Look**




1600mm: 57kg | 2000mm: 72kg | 2400mm: 83kg





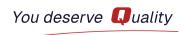
### **Plain Concrete**





1600mm: 57kg | 2000mm: 72kg | 2400mm: 83kg






### **Plain Concrete**



1600mm: 57kg | 2000mm: 72kg | 2400mm: 83kg





# **Storm Grey Timber Look**





1600mm: 57kg | 2000mm: 72kg | 2400mm: 83kg





### **Storm Grey Timber Look**



1600mm: 57kg | 2000mm: 72kg | 2400mm: 83kg






### **Storm Grey Smooth**





1600mm: 57kg | 2000mm: 72kg | 2400mm: 83kg



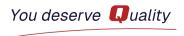


# **Storm Grey Smooth**



1600mm: 57kg | 2000mm: 72kg | 2400mm: 83kg






### **Plain Timber Look**





1600mm: 57kg | 2000mm: 72kg | 2400mm: 83kg






#### **Plain Timber Look**



1600mm: 57kg | 2000mm: 72kg | 2400mm: 83kg






# Paperbark Sandstone Block





1600mm: 57kg | 2000mm: 72kg | 2400mm: 83kg






# Paperbark Sandstone Block



1600mm: 57kg | 2000mm: 72kg | 2400mm: 83kg





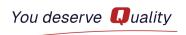
# **Storm Grey Sandstone Block**





1600mm: 57kg | 2000mm: 72kg | 2400mm: 83kg






# Storm Grey Sandstone Block



1600mm: 57kg | 2000mm: 72kg | 2400mm: 83kg





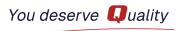
# H Post | UC

#### Posts available in the following sizes

100mm: PFC 8.3 kg/m I UC 14.8kg/m 150mm: PFC 17.7 kg/m I UC 23.4kg/m







# C Post | PFC

#### Posts available in the following sizes

100mm: PFC 8.3 kg/m I UC 14.8kg/m 150mm: PFC 17.7 kg/m I UC 23.4kg/m








# Corner Post | PFC

#### Posts available in the following sizes

100mm: PFC 8.3 kg/m I UC 14.8kg/m 150mm: PFC 17.7 kg/m I UC 23.4kg/m







# H Post with reo | UC

**Posts available in the following sizes** 100mm: PFC 8.3 kg/m I UC 14.8kg/m



Ranging between 400mm wall height to 2000mm wall height with larger lengths available upon request.






# 90° Cap LH



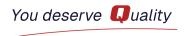




# 90° Cap RH








# **H Post Cap**








# C Post Cap








#### Accessories | Fence Brackets

### Standard 3mm and 6mm Kits





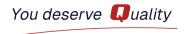


#### Accessories | Fence Brackets

### Offset 6mm Kit








### Accessories | AG Pipe

### **Slotted Drain Coil**








#### Accessories | AG Pipe

# Slotted Drain Coil with socking








#### Accessories

# **Geo Matting**







#### Accessories

# **Plastic Wedges**





